

Kiwifruit Winter Pruning – Day 1 of 5



Ministry for Primary Industries

Manatū Ahu Matua





Aim of the course

- Extend knowledge of kiwifruit winter pruning including:
 - Aims of Winter Pruning
 - Vine structure and types of wood
 - Health and Safety
 - Vine response to cuts
 - Tool maintenance
 - Pests & Disease and Biosecurity

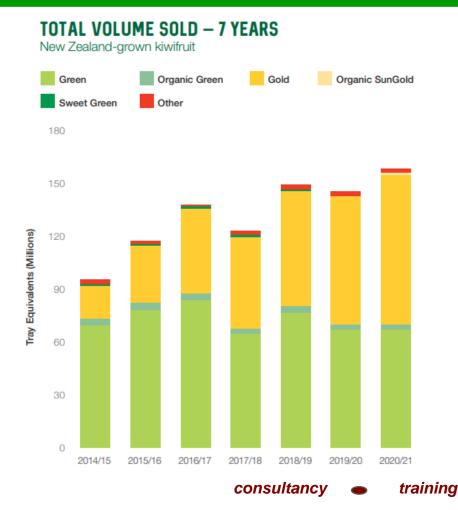


Today's Topics

- Aim of the course
- Industry overview
- Aims of winter pruning revision
- Parts of a kiwifruit vine revision
- Practical Demonstration opportunity to watch and ask questions of workers in the field



The Kiwifruit Industry



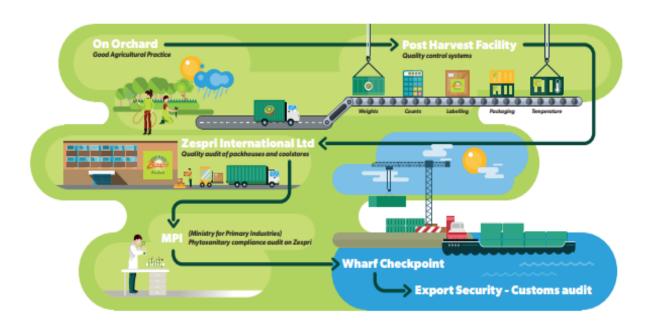
- A growing industry
- 2,800 growers

innovation

- 13,334 ha producing
- 158 million trays 2021
- 400+ labour contractors
- 23,000 seasonal workers over harvest
- 8,250 seasonal workers over winter pruning

FRUITION

The Kiwifruit Industry – Overview



Source: 2019 Kiwifruit Book, NZKGI

FRUITION

The Kiwifruit Industry – Who's who?

Zespri – owned by kiwifruit growers. Responsible for the marketing of all kiwifruit internationally (except into Australia).

Growers – owners of kiwifruit orchards.

Management Companies – companies who manage orchards on behalf of growers or packhouses

Packhouses – companies who manage orchards, pack and store kiwifruit.

Contractors – contracted by growers, management companies or packhouses to manage vines and harvest fruit.

consultancy | training ** innovation**

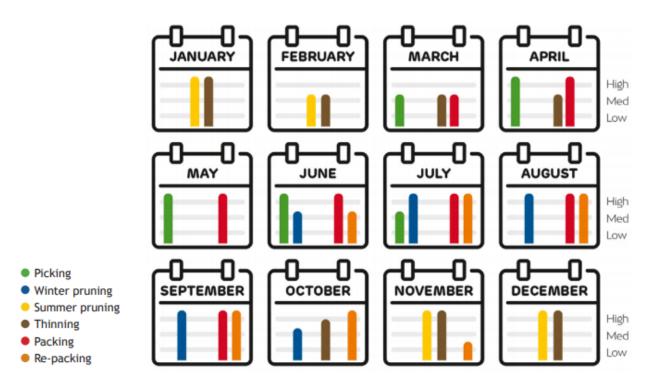


Contractors

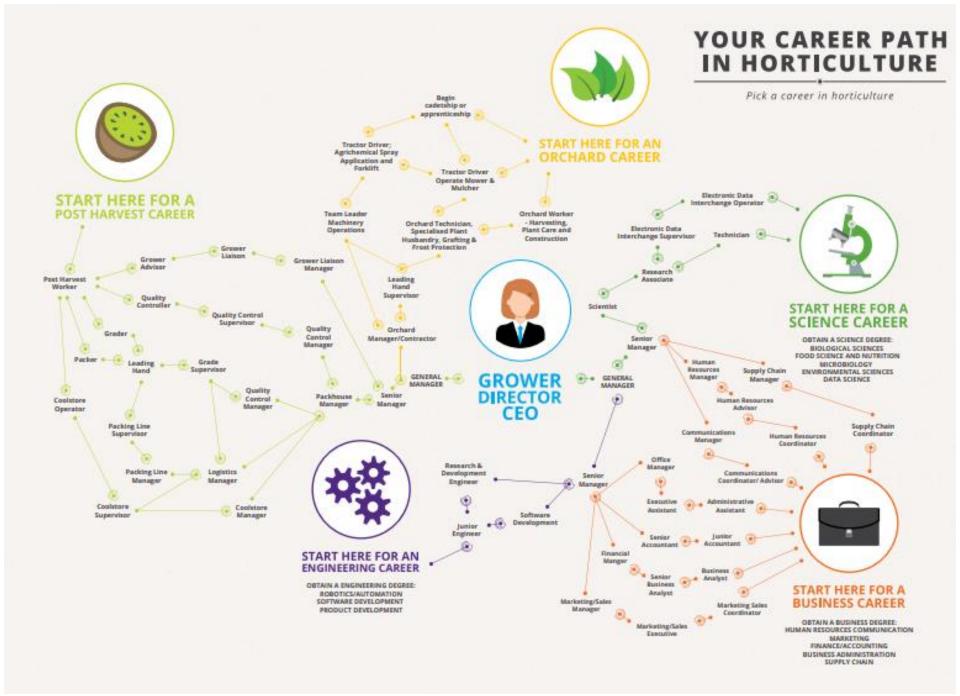
- Must be registered with Zespri to work on kiwifruit orchards
- Must comply with industry Good Agricultural Practice (GAP) and Global Risk Assessment on Social Practice (GRASP)
- Must hold a CAV (Compliance Assessment Verification)
- https://industry.zespri.com/contractors/gap-graspcontractor-list



Seasonal Kiwifruit Work



Source: The little green and gold book, NZKGI





Kiwifruit Annual Production Cycle





The Aim of Winter Pruning

 Aim is to get the right number of highquality one-year-old buds, evenly spaced and tied down across the canopy



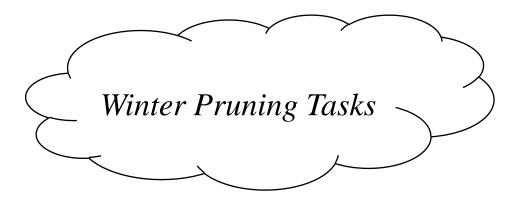


Aims of Winter Pruning

- Renewal of fruiting wood
- Prevention of shading and overcrowding
- Removal of diseased and broken wood
- Maintenance of vine form and size
- Maintenance of plant health

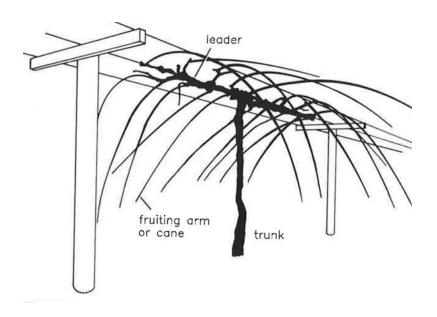


Winter Pruning Tasks



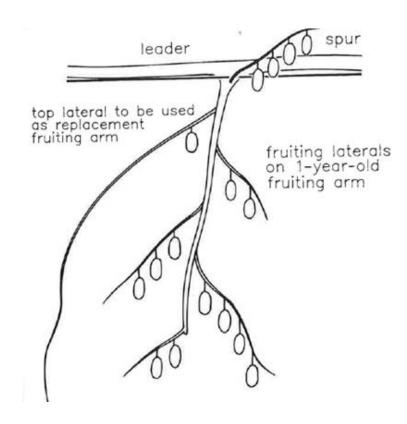


The Kiwifruit Vine



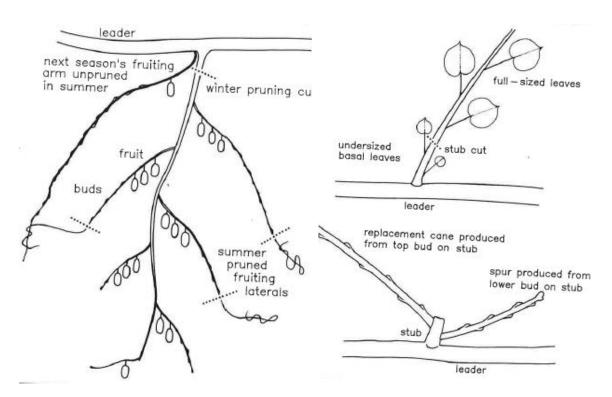


Kiwifruit Wood Types






Kiwifruit Pruning Cuts



Parts of the kiwifruit vine and various pruning cuts



Kiwifruit Varieties



Source: Plant and Food Research

Each variety has its own unique growing features and pruning styles differ accordingly

consultancy

training

innovation

FRUITION

Male and Female Kiwifruit Vines

- The kiwifruit plant is dioecious i.e. it has separate female and male vines
- The female vines carry fruit
- The male vines are there to provide pollen to pollinate the fruit
- Female vines occupy around 90% of the canopy area
- Male vines are contained in a small space





Male and Female Kiwifruit Vines





consultancy

training

innovation



Male Layout

Strip Male East-West Males Grid Layout



Pruning Specifications

- Each grower will have their own targets and their winter pruning specifications will differ accordingly
- Growers may specify:
 - Cane spacing
 - Cane quality
 - Winter bud number
 - Special instructions re: leader development, young vine training, winter male management



Gold Kiwifruit Vine – Before & After Winter Pruning







Green Kiwifruit Vine – Before & After WinterPruning





consultancy



Kiwifruit Winter Pruning





Tying Down

- A key activity
- A chance to finetune pruning
- Aim to spread wood across the bay evenly and hold it there
- Use clips and ties (great to reuse clips)





Tools

- Secateurs
- Loppers
- Saw
- Pouch
- Belt
- Paint Bottle
- Spray Bottle
- Eye Protection



On Orchard

- Health and Safety Briefing
- Pruning Specifications
- Assess male layout
- Buddy up with pruner and observe/question them
- Opportunity to do some cuts or tie down